## hIl5

Nomenclature	C57BL/6Smoc- <i>Il5</i> <sup>tm3(hIL5)Smoc</sup>
Cat. NO.	NM-HU-190001
Strain State	Repository Live

## **Gene Summary**

Gene Symbol IL5	Synonyms	Il-5
	NCBI ID	<u>16191</u>
	MGI ID	<u>96557</u>
	Ensembl ID	ENSMUSG0000036117
Human Ortholog	Human Ortholog	IL5

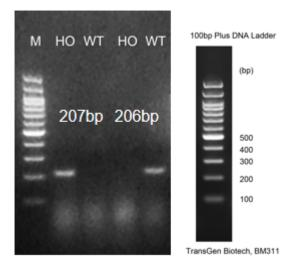
## Model Description

This IL5 humanized mouse model was established by replacing the mouse Il5 gene coding exons and introns with the human TLR9 corresponding sequence by homologous recombination. **Research Application**: Immune-related

\*Literature published using this strain should indicate: hIl5 mice (Cat. NO. NM-HU-190001) were purchased from Shanghai Model Organisms Center, Inc..

## **Validation Data**





**Fig1. Detection of IL-5 expression in thymus by RT-PCR.** Wild type: only one band at 206 bp with primers F1/R1(mIl-5);Homozygous: only one band at 207 bp with primers F2/R2(hIL-5); Abbr.. M, DNA marker; HO, homozygous; HE, heterozygous; WT, wild type.

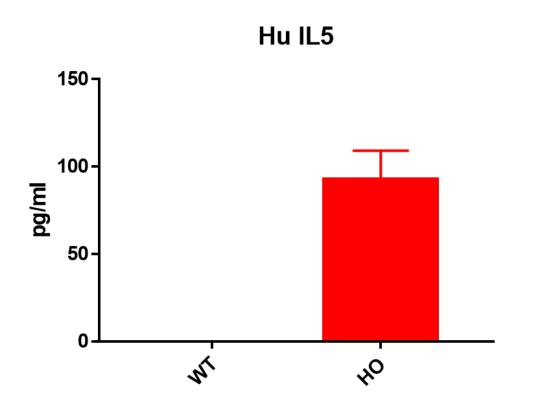


Fig 2. Expression of human IL5 in the Serum of IL5-HU homozygous mice is detected by Elisa.



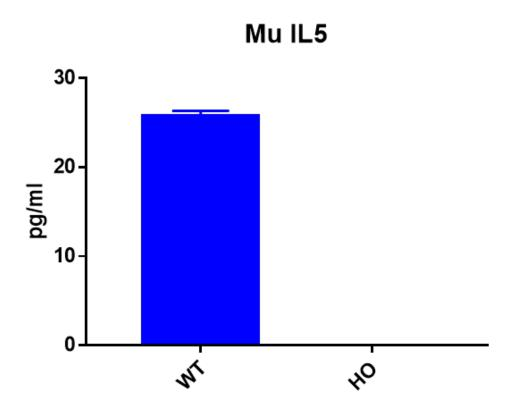


Fig 3. Expression of murine IL5 in the Serum of IL5-HU homozygous mice is detected by Elisa.